# **Chapter 4**

## **How Is Process Costing Used to Track Production Costs?**

Ann Watkins owns and operates a company that mass produces wood desks used in classrooms throughout the world. Ann's company, Desk Products, Inc., maintains an advantage over its competitors by producing one desk in large quantities—4,000 to 8,000 desks per month—using a universally accepted design. This enables the company to buy materials in bulk, often leading to volume price discounts from suppliers. Because the exact same desk is produced for all customers, Desk Products purchases precut wood materials from suppliers. As a result, Desk Products can limit the production process to two processing departments—Assembly and Finishing. The Assembly department requisitions precut materials and hardware from the raw materials storeroom, assembles each desk, and moves the assembled desks to the Finishing department. The Finishing department sands and paints each desk and moves completed desks to the finished goods warehouse.

A new competitor recently began producing a similar desk, and Ann is concerned about whether Desk Products' production costs are reasonable. In particular, Ann is concerned about the costs in the Assembly department since this department is responsible for the majority of the company's production costs. Ann talks with the accountant at Desk Products, John Fuller, to investigate.

	John, as you know, we have a new competitor that is aggressively going after our
	customers. It looks as if we will have to focus on keeping costs low to compete. The
	Assembly department is my biggest concern, and it would help if I knew the cost of
Ann:	each desk that goes through this department.
	Although we don't track production costs for each desk individually, we do use a
	process costing system that assigns costs to each batch of desks produced. This system
	enables us to calculate a cost per unit as the products move through the Assembly
John:	department.
	Excellent! Can you get me the cost information for the Assembly department for last
Ann:	month?
John:	Sure, I'll put together a production cost report for you by the end of the week.

We return to Desk Products, Inc., throughout the chapter to explain how process costing systems work.

# 4.1 Comparison of Job Costing with Process Costing

## LEARNING OBJECTIVE

## 1. Compare and contrast job costing and process costing.

Question: A process costing system is used by companies that produce similar or identical units of product in batches employing a consistent process. Examples of companies that use process costing include Chevron Corporation(petroleum products), the Wrigley Company (chewing gum), and Pittsburgh Paints (paint). A job costing system is used by companies that produce unique products or jobs. Examples of companies that use job costing systems include Boeing (airplanes), Lockheed Martin (advanced technology systems), and Deloitte & Touche (accounting). What are the similarities and differences between job costing and process costing systems?

Answer: Although these systems have marked differences, they are also similar in many ways. (As you read through this section, refer to Chapter 1 "What Is Managerial Accounting?" for a review of important terms if necessary.) Recall the three inventory accounts that accountants use to track product cost information—raw materials inventory, work-in-process inventory, and finished goods inventory. These three inventory accounts are used to record product cost information for both process costing and job costing systems. However, several work-in-process inventory accounts are typically used in a process costing system to track the flow of product costs through each production department. Thus each department has its own work-in-process inventory account. (For the purposes of this chapter, assume each department represents a production process. This explains the term process costing because we are tracking costs by process.) The sum of all work-in-process inventory accounts represents total work in process for the company.

Recall the three components of product costs—direct materials, direct labor, and manufacturing overhead. Assigning these product costs to individual products remains an important goal for process costing, just as with job costing. However, instead of assigning product costs to individual jobs(shown on a job cost sheet), process costing assigns these costs to departments (shown on a departmental production cost report).

Figure 4.1 "A Comparison of Cost Flows for Job Costing and Process Costing"shows how product costs flow through accounts for job costing and process costing systems. Table 4.1 "A Comparison of Process Costing and Job Costing"outlines the similarities and differences between these two costing systems. Review these illustrations carefully before moving on to the next section.

Figure 4.1 A Comparison of Cost Flows for Job Costing and Process Costing

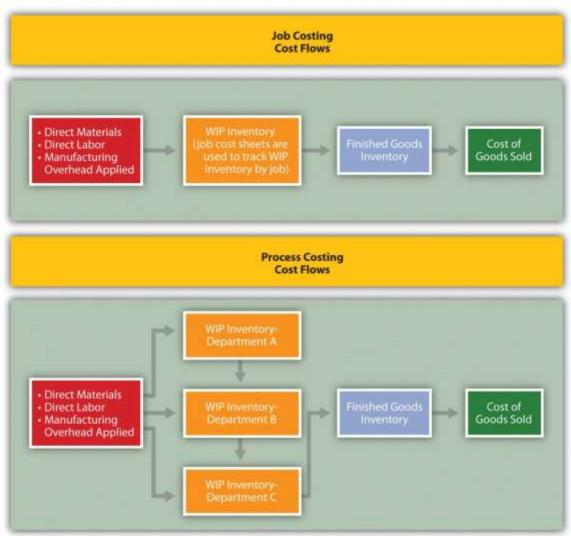


Table 4.1 A Comparison of Process Costing and Job Costing

Table 4.1 A	Comparison of Process Costing and Job Costing			
Product Cos	sts			
Similarities	Product costs consist of direct materials, direct labor, and manufacturing overhead.			
	Process Costing	Job Costing		
Differences	Product costs are assigned to departments (or processes).	Product costs are assigned to jobs.		
Unit Cost In	formation			
Similarities	Unit cost information is needed by management for decision-making pur	poses.		
	Process Costing	Job Costing		
	Unit cost information comes from the departmental production cost			
Differences	report.	Unit cost information comes from the job cost sheet.		

Inventory A	accounts	
Similarities	Inventory accounts include raw materials inventory, work-in-process inventory	entory, and finished goods inventory.
	Process Costing	Job Costing
Differences	Several different work-in-process inventory accounts are used—one for each department (or process).	One work-in-process inventory account is used—job cost sheets track costs assigned to each job.

## Business in Action 4.1



Source: Photo courtesy of Simon Berry, http://www.flickr.com/photos/bezznet/3105213435/.

The Production Process at Coca-Cola

**The Coca-Cola Company** is one of the world's largest producers of nonalcoholic beverages. According to the company, more than 11,000 of its soft drinks are consumed every second of every day.

In the first stage of production, **Coca-Cola** mixes direct materials—water, refined sugar, and secret ingredients—to make the liquid for its beverages. The second stage includes filling cleaned and sanitized bottles before placing a cap on each bottle. In the third stage, filled bottles are inspected, labeled, and packaged.

Work in process begins with the first stage of production (mixing and blending), continues with the second stage (bottling), and ends with the third stage (inspecting, labeling, and packaging). When products have gone through all three stages of production, they are shipped to a warehouse, and the costs are entered into finished goods inventory. Once products are delivered to retail stores, product costs are transferred from finished goods inventory to cost of goods sold.

Source: Coca-Cola Company, "Home Page," http://www2.coca-cola.com/ourcompany/bottlingtoday.

#### KEY TAKEAWAY

• A process costing system is used by companies that produce similar or identical units of product in batches employing a consistent process. A job costing system is used by companies that produce unique products or jobs. Process costing systems track costs by processing department, whereas job costing systems track costs by job.

#### **REVIEW PROBLEM 4.1**

Identify whether each business listed in the following would use job costing or process costing.

- a. Trash bag manufacturer
- b. Custom furniture manufacturer
- c. Shampoo manufacturer
- d. Automobile repair shop
- e. Sports drink manufacturer
- f. Antique boat restorer

Solution to Review Problem 4.1

- a. Process costing
- b. Job costing
- c. Process costing
- d. Job costing
- e. Process costing
- f. Job costing



# 4.2 Product Cost Flows in a Process Costing System

#### LEARNING OBJECTIVE

1. Identify how product costs flow through accounts using process costing.

As products physically move through the production process, the product costs associated with these products move through several important accounts as shown back in Figure 4.1 "A Comparison of Cost Flows for Job Costing and Process Costing". In this section, we present a detailed look at how product costs flow through accounts using a process costing system. Later in the chapter, we explain how dollar amounts are established for product costs that flow through the accounts. As you review each of the following cost flows for a process costing system, remember that product costs are now tracked by department rather than by job.

## **Direct Materials**

Question: In a process costing setting, direct materials are often used by several production departments. How do we record direct materials costs for each production department?

Answer: When direct materials are requisitioned from the raw materials storeroom, a journal entry is made to reduce the raw materials inventory account and increase the appropriate work-in-process inventory account. For example, assume the Assembly department of Desk Products, Inc., requisitions direct materials to be used in production. The journal entry to reflect this is as follows:



The use of direct materials is not limited to one production department. Suppose the Finishing department requisitions direct materials for production. The journal entry to reflect this is as follows:



@090

Notice that two different work-in-process inventory accounts are used to track production costs—one for each department.

## **Direct Labor**

Question: Each production department typically has a direct labor work force. How do we record direct labor costs for each production department?

Answer: Direct labor costs are recorded directly in the production department's work-in-process inventory account. Assume direct labor costs are incurred by the Assembly department. The journal entry to reflect this is as follows:



As with direct materials, the use of direct labor is not limited to one production department. Suppose direct labor costs are incurred by the Finishing department. The journal entry to reflect this is as follows:



## **Manufacturing Overhead**

Question: Manufacturing overhead costs are typically assigned to products using a predetermined overhead rate using a normal costing system as discussed in Chapter 2 "How Is Job Costing Used to Track Production Costs?" (job costing) and Chapter 3 "How Does an Organization Use Activity-Based Costing to Allocate Overhead Costs?" (activity-based costing). How do we record manufacturing overhead costs for each department?

Answer: Assume manufacturing overhead costs (often simply calledoverhead costs) are being applied to products going through the Assembly department. The journal entry to reflect this is as follows:



The journal entry to reflect manufacturing overhead costs being applied to products going through the Finishing department is as follows:



## **Transferred-In Costs**

Question: At this point, we have discussed how to record product costs (direct materials, direct labor, and manufacturing overhead) related to each production department. As you review Figure 4.1 "A Comparison of Cost Flows for Job Costing and Process Costing", notice that products often flow from one production department to the next. Transferred-in costs are the costs associated with products moving from one department to another. How do we record transferred-in costs for each department?

Answer: Assume the Assembly department at Desk Products, Inc., completes a batch of desks and moves the desks to the Finishing department. The costs associated with these desks must be transferred from the work-in-process inventory account for the Assembly department to the work-in-process inventory account for the Finishing department. Thus these costs are beingtransferred in to the Finishing department. The journal entry to reflect this is as follows:



#### **Finished Goods**

Question: Goods are completed and ready to sell once they have gone through the final production department. The final production department at Desk Products, Inc., is the Finishing

department. How do we record production costs for products moved from the final production department to the finished goods warehouse?

Answer: When goods go through the final production department and are completed, the related costs are moved to the finished goods inventory account. The journal entry to reflect this is as follows:



## Cost of Goods Sold

Question: How do we record production costs for goods that have been sold?

Answer: Once the completed goods are sold, the related costs are moved out of the finished goods inventory account and into the cost of goods sold account. The journal entry to reflect this is as follows:



Figure 4.2 "Flow of Product Costs in a Process Costing System" summarizes the flow of product costs through T-accounts for each of the journal entries presented in this section. Note that when goods are sold and production costs are moved from finished goods inventory to cost of goods sold, an additional entry is made to record the revenue associated with this transaction. We do not show this entry because the focus of this section is on the flow of production costs rather than revenues.

Figure 4.2 Flow of Product Costs in a Process Costing System

WIP Inventory—Assembly		WIP Inventory—Finishing		Finished Goods Inventory		Cost of Goods Sold	
t	. Cost of units ransferred to — inishing	4. Cost of units transferred in from Assembly  1.b. Direct materials (from raw materials inventory)  2.b. Direct labor  3.b. Manufacturing overhead		5. Cost of units completed	6. Cost of units sold —	6. Cost of units sold	

## Business in Action 4.2



Source: Photo courtesy of Mykl Roventine, <a href="http://www.flickr.com/photos/myklroventine/3471836813/">http://www.flickr.com/photos/myklroventine/3471836813/</a>.

The Production Process for  $\bf Wrigley's~{\rm Gum}$ 

The **Wrigley Company** has 14 factories located in various parts of the world, including North America, Europe, Africa, India, and the Asia/Pacific region. The gum produced by these factories is sold in 150 countries. According to **Wrigley** 

**Company**, 50 percent of Americans chew gum, and on average, each person consumes 190 sticks per year. The number drops to 130 sticks per person in the United Kingdom and to 100 sticks per person in Taiwan.

The production process at Wrigley involves six sequential stages:

- 1. **Melting.** The gum base, which comes in small round balls, is melted and purified.
- 2. Mixing. The melted base is poured into a mixer, to which sweeteners and flavors are added.
- 3. Rolling. A large "loaf" of gum is sent through a series of rollers, thereby reducing thickness to the desired size.
- 4. **Scoring.** The gum is cut into the shape of sticks or pellets.
- 5. Conditioning. The gum is cooled and "conditioned" to ensure the right consistency before being packaged.
- 6. **Packaging.** The gum is packaged and made ready for shipping.

Because **Wrigley** produces identical units of product in batches employing a consistent process, it likely uses a process costing system. With such a system, **Wrigley** would need a separate work-in-process inventory account to track costs for each stage of the production process.

Source: Wrigley's, "Home Page," http://www.wrigley.com.

#### KEY TAKEAWAY

• The cost flows in a process costing system are similar to the cost flows in a job costing system. The primary difference between the two costing methods is that a process costing system assigns product costs—direct materials, direct labor, and manufacturing overhead—to each production department (or process) rather than to each job. Each production department has its own work-in-process inventory account when using process costing.

## **REVIEW PROBLEM 4.2**

Chewy Gum Corporation produces bubble gum in large batches and uses a process costing system. Three departments— Mixing, Rolling, and Packaging—are involved in the production process. Chewy Gum has the following transactions:

- a. Direct materials totaling \$20,000—\$6,000 for the Mixing department, \$5,000 for the Rolling department, and \$9,000 for the Packaging department—are requisitioned and placed in production.
  - b. Each production department incurs the following direct labor costs (wages payable):

Mixing	\$2,500
Rolling	\$4,600
Packaging	\$2,200

c. Manufacturing overhead costs are applied to each department as follows:

Mixing	\$10,000
--------	----------



Rolling	\$ 7,000
Packaging	\$ 7,500

- d. Products with a cost of \$5,500 are transferred from the Mixing department to the Rolling department.
- e. Products with a cost of \$6,400 are transferred from the Rolling department to the Packaging department.
- f. Products with a cost of \$9,100 are completed and transferred from the Packaging department to the finished goods warehouse.
- g. Products with a cost of \$8,300 are sold to customers.

Perform the following steps for each transaction:

- 1. Prepare a journal entry to record the transaction.
- Summarize the flow of costs through T-accounts. Use the format presented in Figure 4.2 "Flow of Product Costs in a Process
  Costing System" (no need to include T-accounts for raw materials inventory, wages payable, or manufacturing overhead).
  Assume there are no beginning balances in the work-in-process inventory, finished goods inventory, and cost of goods sold accounts.

Solution to Review Problem 4.2

1.

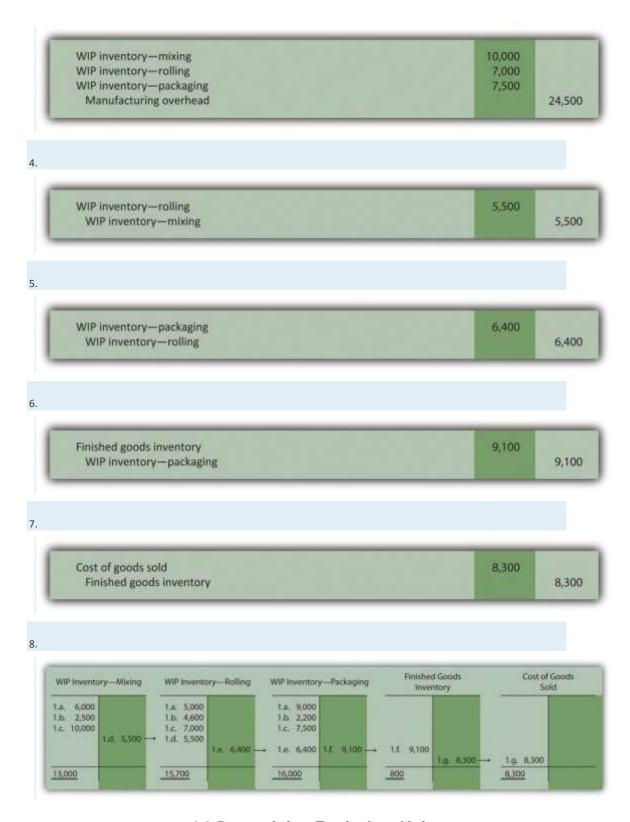
1.

WIP inventory—mixing 6,000
WIP inventory—rolling 5,000
WIP inventoryy—packaging 9,000
Raw materials inventory 20,000

2.

WIP inventory—mixing 2,500
WIP inventory—rolling 4,600
WIP inventoryy—packaging 2,200
Wages payable 9,300

3.



# 4.3 Determining Equivalent Units

LEARNING OBJECTIVE

@ 090

1. Understand the concept of an equivalent unit.

Question: The beginning of this chapter describes process costing and the flow of costs through accounts used in a process costing system. The challenge is determining the unit cost of products being transferred out of each departmental work-in-process inventory account. We start the process of determining unit cost information with an important concept, the concept of equivalent units. What are equivalent units, and how are equivalent units calculated?

Answer: Units of product in work-in-process inventory are assumed to bepartially completed; otherwise, the units would not be in work-in-process inventory. Process costing requires partially completed units in ending work-in-process inventory to be converted to the equivalent completed units (called equivalent units). Equivalent units are calculated by multiplying the number of physical (or actual) units on hand by the percentage of completion of the units. If the physical units are 100 percent complete, equivalent units will be the same as the physical units. However, if the physical units are not 100 percent complete, the equivalent units will be less than the physical units.

For example, if four physical units of product are 50 percent complete at the end of the period, an equivalent of two units has been completed (2 equivalent units = 4 physical units  $\times$  50 percent). The formula used to calculate equivalent units is as follows:

Equivalent units = Number of physical units × Percentage of completion

Figure 4.3 "Concept of Equivalent Units" provides an example of the equivalent unit concept in which four desks, 50 percent complete, are the equivalent of two completed desks.

Figure 4.3 Concept of Equivalent Units

Question: With the concept of equivalent units now in hand, we can calculate equivalent units for the three product costs—direct materials, direct labor, and manufacturing overhead. Why do we calculate equivalent units separately for direct materials, direct labor, and manufacturing overhead?

Answer: Equivalent units in work in process are often different for direct materials, direct labor, and manufacturing overhead because these three components of production may enter the process at varying stages. For example, in the Assembly department at Desk Products, Inc., direct materials enter production early in the process while direct labor and overhead are used throughout the process. (Imagine asking workers to assemble desks without materials!) Thus equivalent units must be calculated for each of the three production costs. (Note that direct labor and manufacturing overhead are sometimes combined in a category calledconversion costs, which assumes both are added to the process at the same time. In this text, we keep direct labor and manufacturing overhead separate.) The next section presents how we use the equivalent unit concept for product costing purposes. Be sure you understand the concept of equivalent units before moving on.

#### **Business in Action 4.3**

Calculating Full-Time Equivalent Students

The concept of an equivalent unit can be applied to determine the number of *full-time equivalent students (FTES)* at a school. Colleges use FTES data to plan and make decisions about course offerings, staffing, and facility needs. Although having information about the number of students enrolled (the *headcount*) is helpful, headcount data do not provide an indication of whether the students are full time or part time. Clearly, full-time students take more classes each term and generally use more resources than part-time students. Thus administrators often prefer to convert enrollment data to FTES.

Using a simple example to explain this concept, assume 30 students attend school and each takes half a full load of classes. The headcount is 30. However, this is the equivalent of 15 full-time students, or 15 FTES.

To apply this to the real world, let's look at the enrollment data for Sierra College, a community college located near Sacramento, California. During a recent semester, the student headcount in a specific department at Sierra College was 8,190. Because a large number of students in the department were part time, the full-time equivalent number of students totaled 3,240.

Source: Based on enrollment data from Sierra College.

## KEY TAKEAWAYS

 When units of work-in-process (WIP) inventory exist at the end of the reporting period, process costing requires that these partially completed units be converted to the equivalent completed units (called equivalent units). The equation used to calculate equivalent completed units is as follows:

Equivalent units = Number of physical units × Percentage of completion



Because direct materials, direct labor, and manufacturing overhead typically enter the production process at different stages, equivalent units
 must be calculated separately for each of these production costs.

#### **REVIEW PROBLEM 4.3**

 $Soap\ Production\ Company's\ Mixing\ department\ shows\ the\ following\ information\ for\ the\ 1,000\ units\ of\ product\ remaining\ in\ work\ in$ 

process at the end of the period. Assume there was no beginning inventory.

Direct materials	90 percent complete
Direct labor	30 percent complete
Overhead	60 percent complete

Calculate the equivalent units for each of the three product costs—direct materials, direct labor, and overhead.

Solution to Review Problem 4.3

The formula used to calculate equivalent units is as follows:

Equivalent units = Number of partially completed units × Percentage of completion

Materials	900 equivalent units = 1,000 partially completed units $\times$ 90 percent
Labor	300 equivalent units = 1,000 partially completed units $\times$ 30 percent
Overhead	600 equivalent units = 1,000 partially completed units $\times$ 60 percent

# 4.4 The Weighted Average Method

## LEARNING OBJECTIVE

1. Use four steps to assign costs to products using the weighted average method.

Most companies use either the weighted average or first-in-first-out (FIFO)method to assign costs to inventory in a process costing environment. Theweighted average method includes costs in beginning inventory and current period costs to establish an average cost per unit. The first-in-first-out (FIFO) method keeps beginning inventory costs separate from current period costs and assumes that beginning inventory units are completed and transferred out before the units started during the current period are completed and transferred out. We focus on the weighted average

approach here and leave the discussion of the FIFO method to more advanced cost accounting textbooks.

Question: The primary goal stated in and, and continued in this chapter, is to assign product costs to products. In a process costing system, cost per equivalent unit is the term used to describe the average unit cost for each product. How is the concept of cost per equivalent unit used to assign costs to (1) completed units transferred out and (2) units still in work-in-process (WIP) inventory at the end of the period?

Answer: Costs are assigned to completed units transferred out and units in ending WIP inventory using a four-step process. We list the four steps in the following and then explain them in detail. Review these steps carefully.

Step 1. Summarize the physical flow of units and compute the equivalent units for direct materials, direct labor, and overhead.

Step 2. Summarize the costs to be accounted for (separated into direct materials, direct labor, and overhead).

Step 3. Calculate the cost per equivalent unit.

Step 4. Use the cost per equivalent unit to assign costs to (1) completed units transferred out and (2) units in ending WIP inventory.

# The Four Key Steps of Assigning Costs

Recall that Desk Products, Inc., has two departments—Assembly and Finishing. Although this chapter focuses on the Assembly department, the Finishing department would also use the four steps to determine product costs for completed units transferred out and ending WIP inventory.presents information for the Assembly department at Desk Products for the month of May. Review this information carefully as it will be used to illustrate the four key steps.

Table 4.2 Production Information for Desk Products' Assembly Department

Assembly Department—Month of May



## **Assembly Department—Month of May**

- The company had 3,000 units in beginning WIP inventory; all were completed and transferred out during May.
- During May, 6,000 units were started. Of the 6,000 units started:
- o 1,000 units were completed and transferred out to the Finishing department (100 percent complete with respect to direct materials, direct labor, and overhead); thus 1,000 units were started and completed during May.
- o 5,000 units were partially completed and remained in ending WIP inventory on May 31 (60 percent complete for direct materials, 30 percent complete for direct labor, and 30 percent complete for overhead, which is applied based on direct labor hours).
- Costs in beginning WIP inventory totaled \$161,000 (= \$95,000 in direct materials + \$40,000 in direct labor + \$26,000 in overhead).
- Costs incurred during May totaled \$225,000 (= \$115,000 in direct materials + \$70,000 in direct labor + \$40,000 in overhead).

Question: Costs for the Assembly department totaled \$386,000 for the month of May (\$386,000 = \$161,000 in beginning WIP inventory + \$225,000 incurred during May). How much of the \$386,000 should be assigned to (1) completed units transferred out to the Finishing department and (2) units remaining in the Assembly department ending WIP inventory?

Answer: Let's use the four key steps as follows to answer this question.

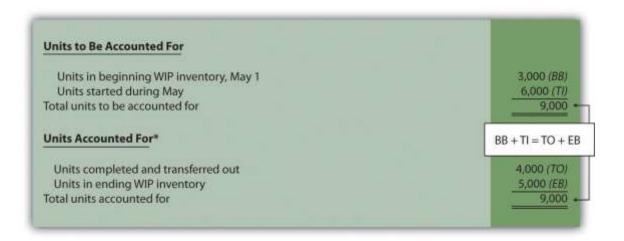
Step 1. Summarize the physical flow of units and compute the equivalent units for direct materials, direct labor, and overhead.

This step uses the basic cost flow equation presented in to identify the physical flow of units (the basic cost flow equation applies to *costs* and to*units*):

Beginning balance+Transfers in(BB)+(TI)Units to be accounted for==Transfers out + Ending balance(TO)+(EB)Units accounted for

Question: What are the two categories used to summarized the physical flow of units?

Answer: The first category, units to be accounted for, includes the beginning balance (BB) and transfers in (TI). The second category, units accounted for, includes the ending balance (EB) and transfers out (TO). As you can see from the previous equation, units to be accounted for must equal units accounted for. Here is how it looks for the Assembly department for the month of May:



\*This information is used in the physical units column of .

This step shows that 3,000 units were in WIP inventory on May 1 and 6,000 units were started during May. Thus 9,000 units must be accounted for. These 9,000 units will end up in one of two places, either completed and transferred out (to the Finishing department) or not completed and therefore in ending WIP inventory. The previous schedule shows that 4,000 units were completed and transferred out (3,000 from beginning WIP inventory and 1,000 from the units started and completed during the month), and 5,000 units remain in ending WIP inventory.

Question: Based on the previous information for Desk Products, Inc., we now know that 4,000 units were completed and transferred out, and 5,000 units were in ending WIP inventory at the end of May. How do we convert this information into equivalent units?

Answer: The units accounted for (4,000 transferred out and 5,000 in ending WIP inventory) must be converted into equivalent units for direct materials, direct labor, and overhead, as shown in . The 4,000 units transferred out are 100 percent complete for direct materials, direct labor, and overhead (otherwise, they would not be transferred out), which results in equivalent units matching the physical units. However, the 5,000 units in ending WIP inventory are at varying levels of completion for direct materials, direct labor, and overhead, and must be converted into equivalent units using the following formula (as described earlier in the chapter):

Equivalent units = Number of physical units × Percentage of completion

Later in step 3, we will use equivalent unit information for the Assembly department to calculate the cost per equivalent unit.

Figure 4.4 Flow of Units and Equivalent Unit Calculations for Desk Products' Assembly Department

		Equivalent Units		
Units Accounted For	Physical Units*	Direct Materials	Direct Labor	Overhead
Units completed and transferred out	4,000	4,000°	4,000%	4,000b
Units in ending WIP inventory Total units accounted for	5,000 9,000	3,000° 7,000	1,500° 5,500	1,500° 5,500

<sup>&</sup>lt;sup>a</sup> This column represents actual physical units accounted for before converting to equivalent units.

# Step 2. Summarize the costs to be accounted for (separated into direct materials, direct labor, and overhead).

Question: How do we summarize the costs that are used to calculate the cost per equivalent unit?

Answer: The total costs to be accounted for include the costs in beginning WIP inventory and the costs incurred during the period. shows these costs for the Assembly department. Notice that the costs are separated into direct materials, direct labor, and overhead.

 $<sup>^{</sup>b}$  Equivalent units = Number of physical units  $\times$  Percentage of completion. Units completed and transferred out are 100 percent complete. Thus equivalent units are the same as the physical units. (Information is from .)

 $<sup>^</sup>c$  Equivalent units = Number of physical units  $\times$  Percentage of completion. For direct materials, 3,000 equivalent units = 5,000 physical units  $\times$  60 percent complete; for direct labor and overhead, 1,500 equivalent units = 5,000 physical units  $\times$  30 percent complete. (Information is from .)

Figure 4.5 Summary of Costs to Be Accounted for in Desk Products' Assembly Department



 $<sup>^{</sup>a}$  Information is from .

Shows that costs totaling \$386,000 must be assigned to (1) completed units transferred out and (2) units in ending WIP inventory.

## Step 3. Calculate the cost per equivalent unit.

Question: We now have the costs () and equivalent units () needed to determine the cost per equivalent unit for direct materials, direct labor, and overhead. How do we use this information to calculate the cost per equivalent unit?

Answer: The formula to calculate the cost per equivalent unit using the weighted average method is as follows:

## **Key Equation**

 $Cost\ per\ equivalent\ unit=Costs\ in\ beginning\ WIP+Current\ period\ costsEquivalent\ units\ completed\ and\ transferred\ out+Equivalent\ units\ s\ in\ ending\ WIP$ 

In summary, the same formula is as follows:

Cost per equivalent unit=Total costs to be accounted for\*Total equivalent units accounted for\*\*

Presents the cost per equivalent unit calculation for Desk Products' Assembly department.

Figure 4.6 Calculation of the Cost per Equivalent Unit for Desk Products' Assembly Department



<sup>\*</sup>From the bottom of .

<sup>\*\*</sup>From the bottom of.



<sup>&</sup>lt;sup>a</sup> Information is from .

The cost per equivalent unit is calculated for direct materials, direct labor, and overhead. Simply divide total costs to be accounted for by total equivalent units accounted for. It is important to note that the information shown inallows managers to carefully assess the unit cost information in the Assembly department for direct materials, direct labor, and overhead. We discuss this further later in the chapter.

Step 4. Use the cost per equivalent unit to assign costs to (1) completed units transferred out and (2) units in ending WIP inventory.

Question: Recall our primary goal of assigning costs to completed units transferred out and to units in ending WIP inventory. How do we accomplish this goal?

Answer: Costs are assigned by multiplying the cost per equivalent unit (shown in ) by the number of equivalent units (shown in ) for direct materials, direct labor, and overhead. shows how this is done.

Figure 4.7 Assigning Costs to Products in Desk Products' Assembly Department

<sup>&</sup>lt;sup>b</sup> Information is from .

	Direct Materials	Direct Labor	Overhead	Total
Costs assigned to units transferred out Costs assigned to ending WIP inventory Total costs accounted for	\$120,000° 90,000°	\$ 80,000° 30,000°	\$ 48,000° 18,000°	\$ 248,000 138,000 \$386,000

<sup>a</sup> The total cost assigned to units transferred out equals the cost per equivalent unit times the number of equivalent units. For example, the cost assigned to direct materials of \$120,000 = 4,000 equivalents units ()  $\times$  \$30 per equivalent unit (). <sup>b</sup> The total cost assigned to units in ending inventory equals the cost per equivalent unit times the number of equivalent units. For example, the cost assigned to direct materials of \$90,000 = 3,000 equivalent units ()  $\times$  \$30 per equivalent unit ().

<sup>c</sup> This must match total costs to be accounted for shown in . Although not an issue in this example, rounding the cost per equivalent unit may cause minor differences between the two amounts.

Shows that total costs of \$248,000 are assigned to units completed and transferred out and that \$138,000 in costs are assigned to ending WIP inventory.

On completion of step 4, it is important to reconcile the total costs to be accounted for shown at the bottom of with the total costs accounted for shown at the bottom of . The two balances must match (note that small discrepancies may exist due to rounding the cost per equivalent unit). This reconciliation relates back to the basic cost flow equation as follows:

Beginning balance+Transfers in (BB)+(TI) Costs to be accounted for (\$386,000\*)= Transfers out + Ending balance (TO)+(EB) Costs accounted for (\$386,000\*)= 00\*\*)

\*\*From .

\*\*\*From.

Although the examples in this chapter have been created in a way that minimizes rounding errors, always round the cost per equivalent unit calculations in step 3 to the nearest thousandth (e.g., if the cost per equivalent unit is \$2.3739, round this to \$2.374 rather than to \$2). Although rounding differences still may occur, this will minimize the size of rounding errors when attempting to reconcile costs to be accounted for (step 2) with costs accounted for (step 4).

## Journalizing Costs Assigned to Units Completed and Transferred

Question: Once the four-step process is complete, a journal entry must be made to record the transfer of costs out of the Assembly department and into the Finishing department. How do we record the costs associated with units completed and transferred out?

Answer: At Desk Products, Inc., 4,000 units were transferred from the Assembly department to the Finishing department. Costs totaling \$248,000 were assigned to these units as shown in . The journal entry to record this at the end of May is as follows:



(Note that this was journal entry number four, presented without dollar amounts earlier in the chapter.)

Shows the flow of costs through the work-in-process inventory T-account for the Assembly department. Note that four key steps were performed for the Assembly department to determine the costs assigned to (1) completed units transferred out to the Finishing department (\$248,000) and (2) units in Assembly's WIP inventory (\$138,000). Both amounts are highlighted.

Figure 4.8 Flow of Costs through the Work-in-Process Inventory T-Account of Desk Products' Assembly Department



## Business in Action 4.4

The Production Process for Hershey's Chocolate

**Hershey Foods Corp.** is best known for its chocolate products, including brands like Almond Joy, **Hershey's** Kisses, and Reese's.**Hershey's** products are sold in more than 90 countries worldwide. According to **Hershey**, more than 80 million Kiss-shaped products are made every day!



Several sequential stages of production are required to produce chocolate at **Hershey**:

- 1. **Fermentation.** Cocoa beans are placed in large heaps for one week to allow the cocoa flavor to develop.
- 2. **Roasting.** The cocoa beans are roasted at very high temperatures.
- 3. **Hulling.** A hulling machine separates the shell from the inside of the bean (called the *nib*).
- 4. **Milling.** The nibs are ground into chocolate liquor (a liquid with a pure chocolate flavor that contains no alcohol).
- 5. Mixing. The chocolate liquor is mixed with cocoa butter, sugar, and milk. This mixture is dried into a brown powder, called *chocolate crumb*, and processed into chocolate paste.
- 6. **Molding.** Machines are used to fill more than 1,000 molds per minute with chocolate. The chocolate is then chilled to form solid candy.
- 7. **Packaging.** The candy is wrapped, packaged, and ready to be shipped.

**Hershey** likely uses a process costing system since it produces identical units of product in batches employing a consistent process. Process costing systems require the use of work-in-process inventory accounts for each process.

Thus **Hershey** would track production costs using separate work-in-process inventory accounts for each stage of production.

Source: Hershey's, "Home Page," http://www.hersheys.com.

## KEY TAKEAWAYS

- Four steps are used to assign product costs to (1) completed units transferred out and (2) units in work-in-process inventory at the end of the period.
- The four-step process must be performed for each processing department and results in a journal entry to record the costs
   assigned to units transferred out.

## REVIEW PROBLEM 4.4

Kelley Paint Company uses the weighted average method to account for costs of production. Kelley manufactures base paint in two separate departments—Mixing and Packaging. The following information is for the Mixing department for the month of March.

- A total of 40,000 units (measured in gallons) were in beginning WIP inventory. All were completed and transferred out during
   March.
  - A total of 70,000 units were started during March. Of the 70,000 units started,
  - 20,000 units were completed and transferred out to the Packaging department (100 percent complete with respect to direct materials, direct labor, and overhead), and

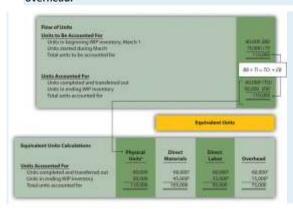
- 50,000 units were partially completed and remained in ending WIP inventory on March 31 (90 percent complete for direct materials, 70 percent complete for direct labor, and 30 percent complete for overhead, which is applied based on machine hours).
- Costs in beginning WIP inventory totaled \$229,000 (= \$98,000 in direct materials + \$41,000 in direct labor + \$90,000 in overhead).
- Costs incurred during March totaled \$165,000 (= \$70,000 in direct materials + \$35,000 in direct labor + \$60,000 in overhead).

  \*\*Required:\*
- a. Use the four key steps to assign costs to units completed and transferred out and to units in ending WIP inventory for the Mixing department.
- b. Prepare the journal entry necessary at the end of March to record the transfer of costs associated with units completed and transferred to the Packaging department.

Solution to Review Problem 4.4

a. The four steps are as follows:

Step 1. Summarize the physical flow of units and compute the equivalent units for direct materials, direct labor, and overhead.



 $<sup>^{</sup>a}$  60,000 units = 40,000 from beginning WIP inventory + 20,000 started and completed in March.

complete. Thus equivalent units are the same as the physical units.



<sup>&</sup>lt;sup>b</sup> This column represents actual physical units accounted for beforeconverting to equivalent units.

 $<sup>^</sup>c$  Equivalent units = number of physical units imes percentage of completion. Units completed and transferred out are 100 percent

d Equivalent units = number of physical units × percentage of completion. For direct materials, 45,000 equivalent units = 50,000 physical units × 90 percent complete; for direct labor, 35,000 equivalent units = 50,000 physical units × 70 percent complete; for overhead, 15,000 equivalent units = 50,000 physical units × 30 percent complete.

Step 2. Summarize the costs to be accounted for (separated into direct materials, direct labor, and overhead).

Costs to Be Accounted For	Direct Materials	Direct Labor	Overhead	Total
Costs in beginning Wiff inventory* Costs incurred during May*	5 98,000 70,000	5 41,000 35,000	5 90,000	5 229,000 165,000
Total costs to be accounted for	3 168,000	5 70,000	5 150,000	5.394,000

<sup>&</sup>lt;sup>e</sup> Information is given.

Step 3. Calculate the cost per equivalent unit.

	Direct Materials	Direct Labor	Overhoad	Total
Total costs to be accounted for (step 2)	\$168,000	\$76,000	\$150,000	\$ 4.40
Total equivalent units accounted for (step 1)	- 105,000	+95,000	+75,000	
Cost per equivalent unit	\$ 1.60	\$ 0.80	\$ 2,00	

Step 4. Use the cost per equivalent unit to assign costs to (1) completed units transferred out and (2) units in ending WIP inventory.

	Direct Materials	Direct Labor	Overhood	Total
Costs assigned to units transferred out Costs assigned to ending WIP Inventory Total costs accounted for	5 96,000° 72,000°	5 48,000° 28,000°	\$ 120,000° 30,000°	5 264,000 130,000 5 394,000

<sup>f</sup> Total costs assigned to units transferred out equals the cost per equivalent unit times the number of equivalent units. For example, costs assigned for direct materials of \$96,000 = 60,000 equivalents units (from step 1)  $\times$  \$1.60 per equivalent unit (from step 3).

<sup>g</sup> Total costs assigned to ending WIP inventory equals the cost per equivalent unit times the number of equivalent units. For example,

 $Beginning \ balance + Transfers \ in (BB) + (TI) \textit{Costs to be accounted for} (394,000 \textit{ from step 2}) = = Transfers \ out + Ending \ balance (TO) + (EB) \textit{Costs accounted for} (\$94,000 \textit{ from step 4}) = Transfers \ out + Ending \ balance (TO) + (EB) \textit{Costs accounted for} (\$94,000 \textit{ from step 4}) = Transfers \ out + Ending \ balance (TO) + (EB) \textit{Costs accounted for} (\$94,000 \textit{ from step 4}) = Transfers \ out + Ending \ balance (TO) + (EB) \textit{Costs accounted for} (\$94,000 \textit{ from step 4}) = Transfers \ out + Ending \ balance (TO) + (EB) \textit{Costs accounted for} (\$94,000 \textit{ from step 4}) = Transfers \ out + Ending \ balance (TO) + (EB) \textit{Costs accounted for} (\$94,000 \textit{ from step 4}) = Transfers \ out + Ending \ balance (TO) + (EB) \textit{Costs accounted for} (\$94,000 \textit{ from step 4}) = Transfers \ out + Ending \ balance (TO) + (EB) \textit{Costs accounted for} (\$94,000 \textit{ from step 4}) = Transfers \ out + Ending \$ 

b. As shown in step 4, \$264,000 in total costs are assigned to units completed and transferred out. The entry to record this is as follows:



costs assigned for direct materials of \$72,000 = 45,000 equivalent units (from step 1) × \$1.60 per equivalent unit (from step 3).

<sup>&</sup>lt;sup>h</sup> This must match total costs to be accounted for in step 2, as shown in the following:

## **4.5** Preparing a Production Cost Report

#### LEARNING OBJECTIVE

1. Prepare a production cost report for a processing department.

Question: The results of the four key steps are typically presented in a production cost report.

The production cost report summarizes the production and cost activity within a department for a reporting period. It is simply a formal summary of the four steps performed to assign costs to units transferred out and units in ending work-in-process (WIP) inventory. What does the production cost report look like for the Assembly department at Desk Products, Inc.?

Answer: The production cost report for the month of May for the Assembly department appears in Figure 4.9 "Production Cost Report for Desk Products' Assembly Department". Notice that each section of this report corresponds with one of the four steps described earlier. We provide references to the following illustrations so you can review the detail supporting calculations.

Figure 4.9 Production Cost Report for Desk Products' Assembly Department

Desk Products, Inc. Assembly Department Production Cost Report: Weighted Average Method Month Ended May 31					
Step 1: Summary of physical units and equivalent unit calculations  Units to Be Accounted For  Units in beginning WIP inventory Units started during May Total units to be accounted for	Physical Units 3,000 6,000 9,000	=			
		Equivalent Units			
Units Accounted For  Units completed and transferred out Units in ending WIP inventory Total units accounted for	Physical Units 4,000 5,000 9,000	Direct Materials 4,000 3,000 7,000	Direct Labor 4,000 1,500 5,500	4,000 1,500 5,500	
Step 2: Summary of costs to be accounted for  Costs to Be Accounted For  Costs in beginning WIP inventory Costs incurred during May Total costs to be accounted for	Direct Materials \$ 95,000 115,000 \$210,000	Direct Labor 5 40,000 70,000 \$110,000	Overhead 5 26,000 40,000 5 66,000	Total \$ 161,000 225,000 \$ 386,000	
Step 3: Calculation of cost per equivalent unit  Total costs to be accounted for Total equivalent units accounted for Cost per equivalent unit	Direct Materials \$210,000 +7,000 \$ 30	Direct Labor \$110,000 +5,500 \$ 20	Overhead 5 66,000 - 5,500 5 12		
Step 4: Assign costs to units transferred out and units in ending WIP inventory.!  Costs assigned to units transferred out Costs assigned to ending WIP inventory Total costs accounted for	Direct Materials 5 120,000 90,000	Direct Labor \$ 80,000 30,000	Overhead \$ 48,000 18,000	Total \$ 248,000 138,000 \$ 386,000	

- <sup>a</sup> Total costs to be accounted for (step 2) must equal total costs accounted for (step 4).
- <sup>b</sup> Data are given.
- · This section comes from Figure 4.4 "Flow of Units and Equivalent Unit Calculations for Desk Products' Assembly Department".

- <sup>d</sup> This section comes from Figure 4.5 "Summary of Costs to Be Accounted for in Desk Products' Assembly Department".
- This section comes from Figure 4.6 "Calculation of the Cost per Equivalent Unit for Desk Products' Assembly Department".
- This section comes from Figure 4.7 "Assigning Costs to Products in Desk Products' Assembly Department".

## **How Do Managers Use Production Cost Report Information?**

Question: Although the production cost report provides information needed to transfer costs from one account to another, managers also use this report for decision-making purposes. What important questions can be answered using the production cost report?

Answer: A production cost report helps managers answer several important questions:

- How much does it cost to produce each unit of product for each department?
- Which production cost is the highest—direct materials, direct labor, or overhead?
- Where are we having difficulties in the production process? In any particular departments?
- Are we seeing any significant changes in unit costs for direct materials, direct labor, or overhead? If so, why?
- How many units flow through each processing department each month?
- Are improvements in the production process being reflected in the cost per unit from one month to the next?
- Beware of Fixed Costs

Question: Why might the per unit cost data provided in the production cost report be misleading?

Answer: When using information from the production cost report, managers must be careful not to assume that all production costs are variable costs. The CEO of Desk Products, Inc., Ann Watkins, was told that the Assembly department cost for each desk totaled \$62 for the month of May (from Figure 4.9 "Production Cost Report for Desk Products' Assembly Department", step

3). However, if the company produces more or fewer units than were produced in May, the unit cost will change. This is because the \$62 unit cost includes both variable and fixed costs (see Chapter 5 "How Do Organizations Identify Cost Behavior Patterns?" for a detailed discussion of fixed and variable costs).

Assume direct materials and direct labor are variable costs. In the Assembly department, the variable costs per unit associated with direct materials and direct labor of \$50 (= \$30 direct materials + \$20 direct labor) will remain the same regardless of the level of production, within the relevant range. However, the remaining unit product cost of \$12 associated with overhead must be analyzed further to determine the amount that is variable (e.g., indirect materials) and the amount that is fixed (e.g., factory rent). Managers must understand that fixed costs per unit will change depending on the level of production. More specifically, Ann Watkins must understand that the \$62 unit cost in the Assembly department provided in the production cost report will change depending on the level of production. Chapter 5 "How Do Organizations Identify Cost Behavior Patterns?" provides a detailed presentation of how cost information can be separated into fixed and variable components for the purpose of providing managers with more useful information.

#### KEY TAKEAWAY

The four key steps of assigning costs to units transferred out and units in ending WIP inventory are formally presented in a production cost report. The production cost report summarizes the production and cost activity within a processing department for a reporting period. A separate report is prepared for each processing department. Rounding the cost per equivalent unit to the nearest thousandth will minimize rounding differences when reconciling costs to be accounted for in step 2 with costs accounted for in step 4.

## **Computer Application**

Using Excel to Prepare a Production Cost Report

Managers typically use computer software to prepare production cost reports. They do so for several reasons:


- Once the format is established, the template can be used from one period to the next.
- Formulas underlie all calculations, thereby minimizing the potential for math errors and speeding up the process.
- Changes can be made easily without having to redo the entire report.
- Reports can be easily combined to provide a side-by-side analysis from one period to the next.

Review Figure 4.9 "Production Cost Report for Desk Products' Assembly Department" and then ask yourself: "How can I use Excel to help prepare this report?" Answers will vary widely depending on your experience with Excel. However, Excel has a few basic features that can make the job of creating a production cost report easier. For example, you can use formulas to sum numbers in a column (note that each of the four steps presented in Figure 4.9 "Production Cost Report for Desk Products' Assembly Department" has column totals) and to calculate the cost per equivalent unit. Also you can establish a separate line to double-check that

- the units to be accounted for match the units accounted for; and
- the total costs to be accounted for match the total costs accounted for.

For those who want to add more complex features, the basic data (e.g., the data in Table 4.2 "Production Information for Desk Products' Assembly Department") can be entered at the top of the spreadsheet and pulled down to the production cost report where necessary.

An example of how to use Excel to prepare a production cost report follows. Notice that the basic data are at the top of the spreadsheet, and the rest of the report is driven by formulas. Each month, the data at the top are changed to reflect the current month's activity, and the production cost report takes care of itself.



## **REVIEW PROBLEM 4.5**

Using the information in Note 4.24 "Review Problem 4.4", prepare a production cost report for the Mixing department of

Kelley Paint Company for the month ended March 31. (Hint: You have already completed the four key steps in Note 4.24

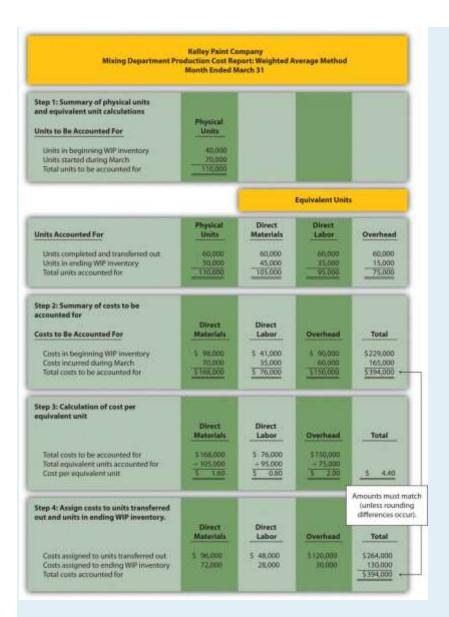
"Review Problem 4.4". Simply summarize the information in a production cost report as shown in Figure 4.9 "Production Cost

Report for Desk Products' Assembly Department".)

Solution to Review Problem 4.5

(See solutions to Note 4.24 "Review Problem 4.4" for detailed calculations.)





## **END-OF-CHAPTER EXERCISES**

#### Questions

- Which types of companies use a process costing system to account for product costs? Provide at least three examples of products that would require the use of a process costing system.
- 2. Describe the similarities between a process costing system and a job costing system.
- 3. Describe the differences between a process costing system and a job costing system.
- 4. Review Note 4.4 "Business in Action 4.1" What are the three stages of production at **Coca-Cola**, and what account is used to track production costs for each stage?

- 5. What are transferred-in costs?
- 6. Review Note 4.9 "Business in Action 4.2" Why is it likely that **Wrigley**uses a process costing system rather than a job costing system?
- 7. Explain the difference between *physical units* and *equivalent units*.
- 8. Explain the concept of equivalent units assuming the weighted average method is used.
- Explain why direct materials, direct labor, and overhead might be at different stages of completion at the end of a reporting period.
- 10. Review Note 4.14 "Business in Action 4.3" Why do colleges convert the actual number of students attending school to a full-time equivalent number of students?
- 11. Describe the four key steps shown in a production cost report assuming the weighted average method is used.
- 12. What two important amounts are determined in step 4 of the production cost report?
- 13. Describe the basic cost flow equation and explain how it is used to reconcile units to be accounted for with units accounted for.
- 14. Describe the basic cost flow equation and explain how it is used to reconcile costs to be accounted for with costs accounted for
- 15. Review Note 4.22 "Business in Action 4.4" Describe the last two stages of the production process at Hershey.
- 16. How does a company determine the number of production cost reports to be prepared for each reporting period?
- 17. What is a production cost report, and how is it used by management?
- 18. Explain how the cost per equivalent unit might be misleading to managers, particularly when a significant change in production is anticipated.

#### **Brief Exercises**

19. Product Costing at Desk Products, Inc. Refer to the dialogue presented at the beginning of the chapter.

Required:

- a. Why was the owner of Desk Products, Inc., concerned about the Assembly department product cost of each desk?
- b. What did the accountant, John Fuller, promise by the end of the week?
  - **Job Costing Versus Process Costing.** For each firm listed in the following, identify whether it would use job costing or process costing.
  - 1. Chewing gum manufacturer
- 2. Custom automobile restorer



- 3. Facial tissue manufacturer
- 4. Accounting services provider
- 5. Electrical services provider
- 6. Pool builder
- 7. Cereal producer
- 8. Architectural design provider

**Process Costing Journal Entries.** Assume a company has two processing departments—Molding and Packaging.

Transactions for the month are shown as follows.

- 1. The Molding department requisitioned direct materials totaling \$2,000 to be used in production.
- 2. Direct labor costs totaling \$3,500 were incurred in the Molding department, to be paid the next month.
- 3. Manufacturing overhead costs applied to products in the Molding department totaled \$2,500.
- 4. The cost of goods transferred from the Molding department to the Packaging department totaled \$10,000.
- 5. Manufacturing overhead costs applied to products in the Packaging department totaled \$1,800.

Required:

Prepare journal entries to record transactions 1 through 5.

Calculating Equivalent Units. Complete the requirements for each item in the following.

- 1. A university has 500 students enrolled in classes. Each student attends school on a part-time basis. On average, each student takes three-quarters of a full load of classes. Calculate the number of full-time equivalent students (i.e., calculate the number of equivalent units).
- A total of 10,000 units of product remain in the Assembly department at the end of the year. Direct materials are 80
  percent complete and direct labor is 40 percent complete. Calculate the equivalent units in the Assembly department
  for direct materials and direct labor.
- A local hospital has 60 nurses working on a part-time basis. On average, each nurse works two-thirds of a full load.
   Calculate the number of full-time equivalent nurses (i.e., calculate the number of equivalent units).
- 4. A total of 6,000 units of product remain in the Quality Testing department at the end of the year. Direct materials are 75 percent complete and direct labor is 20 percent complete. Calculate the equivalent units in the Quality Testing department for direct materials and direct labor.

**Calculating Cost per Equivalent Unit.** The following information pertains to the Finishing department for the month of June.

	Direct Materials	Direct Labor	Overhead
Total costs to be accounted for	\$100,000	\$200,000	\$300,000
Total equivalent units accounted for	10,000 units	8,000 units	8,000 units

### Required:

Calculate the cost per equivalent unit for direct materials, direct labor, overhead, and in total. Show your calculations.

Assigning Costs to Completed Units and to Units in Ending WIP Inventory. The following information is for the

Painting department for the month of January.			
	Direct Materials	Direct Labor	Overhead
Cost per equivalent unit	\$2.10	\$1.50	\$3.80
Equivalent units completed and transferred out	3,000 units	3,000 units	3,000 units
Equivalent units in ending WIP inventory	1,000 units	1,200 units	1,200 units

#### Required:

- a. Calculate the costs assigned to units completed and transferred out of the Painting department for direct materials, direct labor, overhead, and in total.
- b. Calculate the costs assigned to ending WIP inventory for the Painting department for direct materials, direct labor, overhead, and in total.

Exercises: Set A

25. **Assigning Costs to Products: Weighted Average Method.** Sydney, Inc., uses the weighted average method for its process costing system. The Assembly department at Sydney, Inc., began April with 6,000 units in work-in-process inventory, all of which were completed and transferred out during April. An additional 8,000 units were started during the month, 3,000 of which were completed and transferred out during April. A total of 5,000 units remained in work-in-process inventory at the end of April and were at varying levels of completion, as shown in the following.

Direct materials	40 percent complete
Direct labor	30 percent complete
Overhead	50 percent complete

26. The following cost information is for the Assembly department at Sydney, Inc., for the month of April.

	Direct Materials	Direct Labor	Overhead	Total
Beginning WIP inventory	\$300,000	\$350,000	\$250,000	\$900,000

Incurred during the month	\$180,000	\$200,000	\$170,000	\$550,000
---------------------------	-----------	-----------	-----------	-----------

### 27. Required:

- a. Determine the units to be accounted for and units accounted for; then calculate the equivalent units for direct materials, direct labor, and overhead. (Hint: This requires performing step 1 of the four-step process.)
- b. Calculate the cost per equivalent unit for direct materials, direct labor, and overhead. (Hint: This requires performing step 2 and step 3 of the four-step process.)
- c. Assign costs to units transferred out and to units in ending WIP inventory. (Hint: This requires performing step 4 of the four-step process.)
- d. Confirm that total costs to be accounted for (from step 2) equals total costs accounted for (from step 4). Note that minor differences may occur due to rounding the cost per equivalent unit in step 3.
- e. Explain the meaning of equivalent units.

Production Cost Report: Weighted Average Method. Refer to Exercise 25. Prepare a production cost report for Sydney,
Inc., for the month of April using the format shown in Figure 4.9 "Production Cost Report for Desk Products' Assembly
Department".

**Process Costing Journal Entries.** Silva Piping Company produces PVC piping in two processing departments— Fabrication and Packaging. Transactions for the month of July are shown as follows.

- Direct materials totaling \$15,000 are requisitioned and placed into production—\$7,000 for the Fabrication department and \$8,000 for the Packaging department.
  - 2. Direct labor costs (wages payable) are incurred by each department as follows:

Fabrication	\$4,500
Packaging	\$6,700

3. Manufacturing overhead costs are applied to each department as follows:

Fabrication	\$20,000
Packaging	\$14,000

- 4. Products with a cost of \$22,000 are transferred from the Fabrication department to the Packaging department.
- Products with a cost of \$35,000 are completed and transferred from the Packaging department to the finished goods warehouse.
  - 6. Products with a cost of \$31,000 are sold to customers.

Required:

- 1. Prepare journal entries to record each of the previous transactions.
- 2. In general, how does the process costing system used here differ from a job costing system?

Exercises: Set B

following

28. Assigning Costs to Products: Weighted Average Method. Varian Company uses the weighted average method for its process costing system. The Molding department at Varian began the month of January with 80,000 units in work-in-process inventory, all of which were completed and transferred out during January. An additional 90,000 units were started during the month, 30,000 of which were completed and transferred out during January. A total of 60,000 units remained in work-in-process inventory at the end of January and were at varying levels of completion, as shown in the

Direct materials	80 percent complete
Direct labor	90 percent complete
Overhead	90 percent complete

29. The following cost information is for the Molding department at Varian Company for the month of January.

	Direct Materials	Direct Labor	Overhead	Total
Beginning WIP inventory	\$1,400,000	\$1,100,000	\$1,700,000	\$4,200,000
Incurred during the month	\$1,210,000	\$ 980,000	\$1,450,000	\$3,640,000

## 30. Required:

- a. Determine the units to be accounted for and units accounted for; then calculate the equivalent units for direct materials, direct labor, and overhead. (Hint: This requires performing step 1 of the four-step process.)
- b. Calculate the cost per equivalent unit for direct materials, direct labor, and overhead. (Hint: This requires performing step 2 and step 3 of the four-step process.)
- c. Assign costs to units transferred out and to units in ending WIP inventory. (Hint: This requires performing step 4 of the four-step process.)
- d. Confirm that total costs to be accounted for (from step 2) equals total costs accounted for (from step 4). Note that minor differences may occur due to rounding the cost per equivalent unit in step 3.
- e. Explain the meaning of equivalent units.

Production Cost Report: Weighted Average Method. Refer to Exercise 28. Prepare a production cost report for Varian Company for the month of January using the format shown in Figure 4.9 "Production Cost Report for Desk Products' Assembly Department".

Process Costing Journal Entries. Westside Chemicals produces paint thinner in three processing departments—

Mixing, Testing, and Packaging. Transactions for the month of September are shown as follows.

1. Direct materials totaling \$80,000 are requisitioned and placed into production—\$60,000 for the Mixing department, \$11,000 for the Testing department, and \$9,000 for the Packaging department.

2. Direct labor costs (wages payable) incurred by each department are as follows:

Mixing	\$35,000
Testing	\$25,000
Packaging	\$18,000

3. Manufacturing overhead costs are applied to each department as follows:

Mixing	\$17,500
Testing	\$12,500
Packaging	\$ 6,000

- 4. Products with a cost of \$55,000 are transferred from the Mixing department to the Testing department.
- 5. Products with a cost of \$86,000 are transferred from the Testing department to the Packaging department.
- Products with a cost of \$100,000 are completed and transferred from the Packaging department to the finished goods warehouse.
- 7. Products with a cost of \$81,000 are sold to customers.

Required:

- h. Prepare journal entries to record each of the previous transactions.
- i. In general, how does the process costing system used here differ from a job costing system?

Problems

31. **Production Cost Report: Weighted Average Method.** Calvin Chemical Company produces a chemical used in the production of silicon wafers. Calvin Chemical uses the weighted average method for its process costing system. The Mixing department at Calvin Chemical began the month of June with 5,000 units (gallons) in work-in-process inventory, all of which were completed and transferred out during June. An additional 15,000 units were started during the month, 11,000 of which were completed and transferred out during June. A total of 4,000 units remained in work-in-process inventory at the end of June and were at varying levels of completion, as shown in the following.

Direct materials	60 percent complete
Direct labor	40 percent complete

Overhead 40 percent complete
------------------------------

#### 32. The cost information is as follows:

33.

### 34. Costs in beginning work-in-process inventory

Direct materials	\$8,000
Direct labor	\$3,000
Overhead	\$2,800

35.

# 36. Costs incurred during the month

Direct materials	\$21,000
Direct labor	\$ 8,500
Overhead	\$ 7,200

## 37. Required:

- a. Prepare a production cost report for the Mixing department at Calvin Chemical Company for the month of June.
- b. Confirm that total costs to be accounted for (from step 2) equals total costs accounted for (from step 4). Note that minor differences may occur due to rounding the cost per equivalent unit in step 3.
- c. According to the production cost report, what is the total cost per equivalent unit for the work performed in the Mixing department? Which of the three product cost components is the highest, and what percent of the total does this product cost represent?

**Production Cost Report: Weighted Average Method.** Quality Confections Company manufactures chocolate bars in two processing departments, Mixing and Packaging, and uses the weighted average method for its process costing system. The table that follows shows information for the Mixing department for the month of March.

Unit Information (Measured in Pounds)	Mixing
Beginning work-in-process inventory	8,000
Started or transferred in during the month	230,000
Ending work-in-process inventory: 80 percent materials, 70 percent labor, and 60 percent overhead	6,000
Cost Information	
Beginning Work-in-Process Inventory	
Direct materials	\$ 3,000
Direct labor	\$ 1,500

Overhead	\$ 2,200
Costs Incurred during the Period	
Direct materials	\$103,000
Direct labor	\$ 55,000
Overhead	\$ 81,000

## Required:

- a. Prepare a production cost report for the Mixing department for the month of March.
  - b. Confirm that total costs to be accounted for (from step 2) equals total costs accounted for (from step 4); minor differences may occur due to rounding the cost per equivalent unit in step 3.
  - According to the production cost report, what is the total cost per equivalent unit for the work performed in the Mixing department? Which of the three product cost components is the highest, and what percent of the total does this product cost represent?

**Production Cost Report and Journal Entries: Weighted Average Method.** Wood Products, Inc., manufactures plywood in two processing departments, Milling and Sanding, and uses the weighted average method for its process costing system. The table that follows shows information for the Milling department for the month of April.

Unit Information (Measured in Feet)	Milling
Beginning work-in-process inventory	24,000
Started or transferred in during the month	110,000
Ending work-in-process inventory: 80 percent materials, 70 percent labor, and 60 percent overhead	32,000
Cost Information	
Beginning Work-in-Process Inventory	
Direct materials	\$ 9,000
Direct labor	\$ 3,000
Overhead	\$ 3,200
Costs Incurred during the Period	
Direct materials	\$45,000
Direct labor	\$14,000
Overhead	\$16,000

# Required:

a. Prepare a production cost report for the Milling department for the month of April.

- b. Confirm that total costs to be accounted for (from step 2) equals total costs accounted for (from step 4); minor differences may occur due to rounding the cost per equivalent unit in step 3.
- c. For the Milling department at Wood Products, Inc., prepare journal entries to record:
  - 1. The cost of direct materials placed into production during the month (from step 2).
  - 2. Direct labor costs incurred during the month but not yet paid (from step 2).
  - 3. The application of overhead costs during the month (from step 2).
  - 4. The transfer of costs from the Milling department to the Sanding department (from step 4).

One Step Further: Skill-Building Cases

34. **Internet Project: Production Company Plant Tour.** Using the Internet, find a company that provides a virtual tour of its production processes. Document your findings by completing the following requirements.

Required:

- a. Summarize each step in the production process.
- b. Which type of costing system (job or process) would you expect the company to use? Why?

**Process Costing at Coca-Cola.** Refer to Note 4.4 "Business in Action 4.1".

Required:

- a. What type of costing system does Coca-Cola use? Explain.
- b. What is the purpose of preparing a production cost report? What information results from preparing a production cost report for the mixing and blending department at **Coca-Cola**?
- c. Based on the information provided, what is the minimum number of production cost reports that **Coca-Cola** prepares each reporting period? Explain.

**Process Costing at Wrigley.** Refer to Note 4.9 "Business in Action 4.2".

Required:

- a. What type of costing system does **Wrigley** use? Explain.
  - b. What is the purpose of preparing a production cost report? What information results from preparing a production cost report for **Wrigley's** Packaging department?
  - Based on the information provided, what is the minimum number of production cost reports that **Wrigley** prepares each reporting period? Explain.

**Group Activity: Job or Process Costing?** Form groups of two to four students. Each group should determine whether a process costing or job costing system is most likely used to calculate product costs for each item listed in the following and should be prepared to explain its answers.

- 1. Jetliners produced by Boeing
  - 2. Gasoline produced by Shell Oil Company
- 3. Audit of Intel by Ernst & Young
- 4. Oreo cookies produced by Nabisco Brands, Inc.
- 5. Frosted Mini-Wheats produced by Kellogg Co.
- 6. Construction of suspension bridge in Puget Sound, Washington, by Bechtel Group, Inc.
- 7. Aluminum foil produced by Alcoa, Inc.
- 8. Potato chips produced by Frito-Lay, Inc.

#### **Comprehensive Cases**

38. Ethics: Manipulating Percentage of Completion Estimates. Computer Tech Corporation produces computer keyboards, and its fiscal year ends on December 31. The weighted average method is used for the company's process costing system. As the controller of Computer Tech, you present December's production cost report for the Assembly department to the president of the company. The Assembly department is the last processing department before goods are transferred to finished goods inventory. All 160,000 units completed and transferred out during the month were sold by December 31.

The board of directors at Computer Tech established a compensation incentive plan that includes a substantial bonus for the president of the company if annual net income before taxes exceeds \$2,000,000. Preliminary figures show current year net income before taxes totaling \$1,970,000, which is short of the target by \$30,000. The president approaches you and asks you to increase the percentage of completion for the 40,000 units in ending WIP inventory to 90 percent for direct materials and to 95 percent for direct labor and overhead. Even though you are confident in the percentages used to prepare the production cost report, which appears as follows, the president insists that his change is minor and will have little impact on how investors and creditors view the company.

1	A B	C	D	E	F	
	Data Entry Section Unit Information Percent Complete					
2						
3			Direct	Direct		
	WA 50 50 MAY 5 MAY	Units	materials	labor	Overhead	
1	Units in beginning WIP Inventory (all completed this period)	50,000	n/a	n/a	n/a	
5	Units started and completed during the period	110,000	100%	100%	100%	
7	Units started and partially completed during the period	40,000	60%	40%	40%	
			Direct	Direct		
30	Cost Information		materials	labor	Overhead	
	Costs in beginning WIP Inventory	-	\$80,000	\$30,000	\$28,000	
3	Costs incurred during the period		\$210,000	\$85,000	\$72,000	
1	Costs mounted daring the period		5210,000	000,000	Q12,000	
2						
3	Computer Tech Co	mnany				
4	Assembly Department Produ	Laboration of the Control of the Con	Donort			
2005			Kepon			
5	Month Ending Dece					
6	Step 1: Summary of Physical Units and Equivalent Unit Ca	lculations				
7	may the	Physical				
8	Units to be accounted for Units in beginning WIP Inventory	Units 50.000				
9	Units in beginning WIP inventory Units started during the period	150.000	-			
0	Total units to be accounted for	200,000				
	Total units to be accounted for	200,000	-			
1						
2	Equivalent Units					
3	DEMONSTRUCTURE A KING	Physical	Direct	Direct		
4	Units accounted for	Units	materials	labor	Overhead	
5	Units completed and transferred out Units in ending WIP Inventory	160,000	160,000	160,000	160,000	
6	Total units accounted for	40,000 200,000	24,000 184,000	16,000 176,000	16,000 176,000	
_				176,000		
7	check: total units to be accounted for = total units accounted for? If so, amount = 0>					
8	Step 2: Summary of Costs to be Accounted for	Direct	Direct			
9	Costs to be accounted for	materials	labor	Overhead	Total	
0	Costs in beginning WIP Inventory	\$80,000		\$28.000		
1	Costs in beginning Wir Inventory  Costs incurred during the period	210.000	85.000	72.000	367,000	
2	Total costs to be accounted for	\$290,000			\$505,000	
3	check: total costs to be accounted for = total costs accounted for			\$100,000	\$0	
4	Step 3: Calculation of Cost per Equivalent Unit	e ii so, amount	- 50>		30	
	otop of outstation of oost per Edulation of the	Direct	Direct			
5		materials	labor	Overhead	Total	
6	Total costs to be accounted for (a)	\$290,000		\$100,000	1,8454	
7	Total equivalent units accounted for (b)	184,000	176,000	176,000		
8	Cost per equivalent unit (a) / (b)	\$1.5761	\$0.6534	\$0.5682	\$2.7977	
9	2.00 (0.00 Marca e. 4.00 Marca 2.00 Marca 2.		-			
0	Step 4: Assign Costs to Units Transferred Out and Units in	Ending WIP	Inventory			
		Direct	Direct			
1		materials	labor	Overhead	Total	
2	Costs assigned to units transferred out	\$252,176	\$104,544	\$90,912		
3	Costs assigned to ending WIP Inventory	37,826	10,454	9,091	57,372	
4	Rounding difference	3000000000			(4)	
					\$505,000	
5	Total costs accounted for				9000,000	

### Required:

- a. Why is the president asking you to increase the percentage of completion estimates?
  - b. Prepare another production cost report for Computer Tech Company that includes the president's revisions. Indicate what impact the president's request will have on cost of goods sold and on net income (ignore income taxes in your calculations).
  - c. As the controller of the company, how would you handle the president's request? (If necessary, review the presentation of ethics in Chapter 1 "What Is Managerial Accounting?" for additional information.)

**Ethics: Increasing Production to Boost Profits.** Pacific Siding, Inc., produces synthetic wood siding used in the construction of residential and commercial buildings. Pacific Siding's fiscal year ends on March 31, and the weighted average method is used for the company's process costing system.

Financial results for the first 11 months of the current fiscal year (through February 28) are well below expectations of management, owners, and creditors. Halfway through the month of March, the chief executive officer and chief financial officer asked the controller to estimate the production results for the month of March in the form of a production cost report (the company only has one production department). This report is shown as follows.

	N B		D.	- E	F: 1				
	Data Entry Sec	tion							
9	Unit Information Percent Complete								
	Units in Seginning WiP Inventory (all completed this period) Units started and completed during the period Units started and partially completed during the period	Units (board feet) 250,000 140,000 70,000	Direct materials n/a 100% 40%	Direct labor n/a 100% 60%	Overhead n/a 100% 30%				
8	E 25 35 36 37 37 37		Direct	Direct					
0	Cost Information Costs in beginning WIP Inventory Costs incurred during the period		materials \$76,000 \$55,000	labor \$90,000	Overhead \$150,000 \$135,000				
2.1									
4 5	Pacific Siding Incorporated  Preliminary Production Cost Report  Month Ending March 31								
16 Step 1: Summary of Physical Units and Equivalent Unit Calculations									
7 8 9 0	Units to be accounted for Units in beginning WIP Inventory Units started during the period Total units to be accounted for	Physical Units 250,000 210,000 460,000							
£	Equivalent Units								
		Physical	Direct	Direct	IICA				
1456	Units accounted for Units completed and transferred out Units in ending WIP Inventory Total units accounted for	Units 390,000 70,000 460,000	materials 390,000 28,000 418,000	390,000 42,000 432,000	Overhead 390,000 21,000 411,000				
7	check: total units to be accounted for = total units accounted for? If so, amount = 0>								
8	Step 2: Summary of Costs to be Accounted for	31946	TURNITATION OF THE PARTY OF THE		20				
9 0 1 2	Costs to be accounted for Costs in beginning WIP Inventory Costs incurred during the period Total costs to be accounted for	Direct materials \$76,000 55,000 \$131,000	75,000	Overhead \$150,000 135,000 \$285,000	Total \$316,000 265,000 \$581,000				
3	check: Intel costs to be accounted for a total costs accounted for?	If on amount	± \$0>	-	\$0				
4 5	Step 3: Calculation of Cost per Equivalent Unit	Direct materials	Direct	Overhead	Total				
6. 7. 8.	Total costs to be accounted for (a)  Total equivalent units accounted for (b)  Cost per equivalent unit (a) / (b)	\$131,000 418,000 \$0,3134	\$165,000 432,000 \$0.3819	\$285,000 411,000 \$0,6934	\$1,3888				
9.	Part of the American Property of Marine Property and Property and Marine In-	To the o Mark	A CONTRACTOR OF THE PARTY OF TH						
7/	Step 4: Assign Costs to Units Transferred Out and Units in	-Direct	Direct						
I NA	Costs assigned to units transferred out Costs assigned to ending WIP Inventory	materials 5122,226 6,775	3148,941 18,040	Overhead \$270,426 14,561	Total \$541,593 39,376				
4	Rounding difference Total costs accounted for				31 \$881,000				

Armed with the preliminary production cost report for March, and knowing that the company's production is well below capacity, the CEO and CFO decide to produce as many units as possible for the last half of March even though sales are *not* expected to increase any time soon. The production manager is told to push his employees to get as far as possible with production, thereby increasing the percentage of completion for ending WIP inventory. However, since the production process takes three weeks to complete, all the units produced in the last half of March will be in WIP inventory at the end of March.

Required:

- Explain how the CEO and CFO expect to increase profit (net income) for the year by boosting production at the end a. of March.
- b. Using the following assumptions, prepare a revised estimate of production results in the form of a production cost report for the month of March.

Assumptions based on the CEO and CFO's request to boost production

- 1. Units started and partially completed during the period will increase to 225,000 (from the initial estimate of 70,000). This is the projected ending WIP inventory at March 31.
- 2. Percentage of completion estimates for units in ending WIP inventory will increase to 80 percent for direct materials, 85 percent for direct labor, and 90 percent for overhead.
- 3. Costs incurred during the period will increase to \$95,000 for direct materials, \$102,000 for direct labor, and \$150,000 for overhead (most overhead costs are fixed).
- 4. All units completed and transferred out during March are sold by March 31.
- c. Compare your new production cost report with the one prepared by the controller. How much do you expect profit to increase as a result of increasing production during the last half of March? (Ignore income taxes in your calculations.)
- d. Is the request made by the CEO and CFO ethical? Explain your answer.